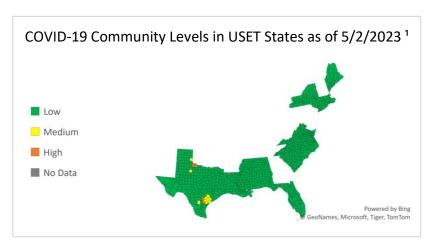
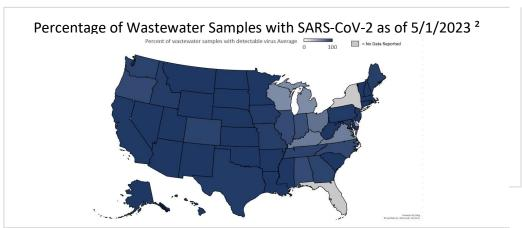
Variant(s) of Concern: Omicron: XBB.1.5, XBB.1.16, XBB1.9.1, XBB.1.9.2, XBB, XBB.1.5.1, FD.2, BQ.1.1, CH.1.1, BQ.1, BN.1, BA.5, BA.1.1, BA.2, BA.2.75, BA.2.12.1, BA.2.75.2, BF.7, BA.5.2.6, BF.11, BA.4.6

Total Number of Patients Hospitalized with COVID-19:

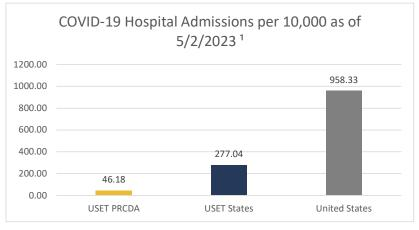
USET Purchased and Referred Care Delivery Areas: 46.2

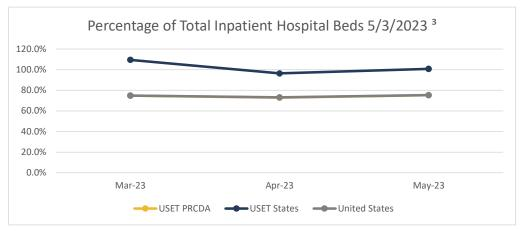
Total Number of Positive COVID-19 Test Results at Reporting Facilities in the IHS Nashville Area in the Last Week: 23 7-Day Positivity Rate: 6.7%





USET States: 277





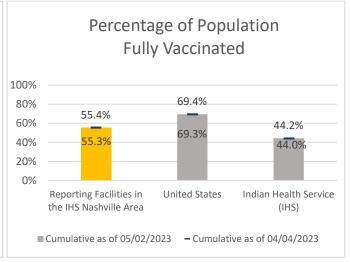
Data for Reporting Facilities in the IHS Nashville Area as of 05/02/2023

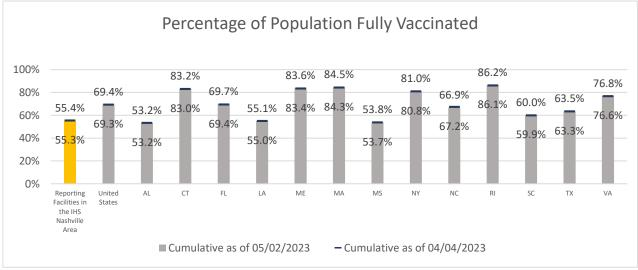
Total Number of Doses Administered: 83498

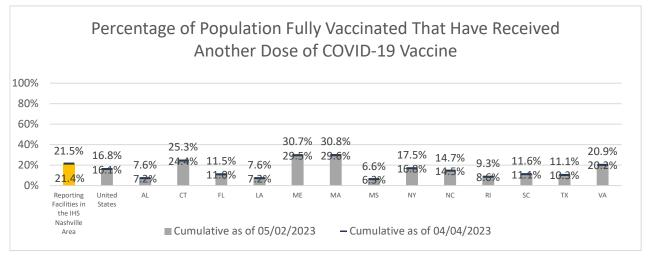
Number of People Partially Vaccinated: 11505 (20.81% of the User Population)

Number of People Fully Vaccinated: 30601 (55.36% of the User Population)

Number of Additional Doses Administered: 11882 (21.5% of the User Population)







Data is mined from the Centers for Disease Control and Prevention's COVID-19 Data Tracker on Tuesdays. Additional information found on the data table and graphs for "Percentage of Population Fully Vaccinated" and "Percentage of Population Fully Vaccinated That Have Received Another Dose of COVID-19 Vaccine" are obtained from daily reports from the Indian Health Service (IHS) COVID-19 Dashboard/VAMS.